



OKLAHOMA HORSE RACING COMMISSION AUDIT REPORT OF GAMING OPERATIONS WILL ROGERS DOWNS AND REMINGTON PARK

Contract Audit

July 2020



State Auditor & Inspector

OKLAHOMA HORSE RACING COMMISSION AUDIT REPORT OF GAMING OPERATIONS WILL ROGERS DOWNS AND REMINGTON PARK JULY 2020

This publication, issued by the Oklahoma State Auditor and Inspector's Office as authorized by 74 O.S. § 212, has not been printed, but is available on the agency's website (www.sai.ok.gov) and in the Oklahoma Department of Libraries Publications Clearinghouse Digital Collection (http://digitalprairie.ok.gov/cdm/search/collection/audits/) pursuant to 65 O.S. § 3-114.



Cindy Byrd, CPA | State Auditor & Inspector 2300 N. Lincoln Blvd., Room 123, Oklahoma City, OK 73105 | 405.521.3495 | www.sai.ok.gov

August 17, 2020

TO THE MEMBERS OF THE OKLAHOMA HORSE RACING COMMISSION

Transmitted herewith is the Audit Report of Gaming Operations for Will Rogers Downs and Remington Park for the month of July 2020. The report is the result of our monitoring and data accumulation in accordance with the State Auditor and Inspector's contract with the Oklahoma Horse Racing Commission (OHRC) and Title 3A of the Oklahoma Statutes for Gaming.

The goal of the State Auditor and Inspector is to promote accountability and fiscal integrity in state and local government. Maintaining our independence as we provide this service to the taxpayers of Oklahoma is of utmost importance.

We wish to take this opportunity to express our appreciation for the assistance and cooperation extended to our Office during our engagement.

Sincerely,

CINDY BYRD, CPA OKLAHOMA STATE AUDITOR & INSPECTOR



TABLE OF CONTENTS

PAGE

STATE AUDITOR AND INSPECTOR LETTER	4
TOTAL GAMING REVENUE	5
COMPARISON OF PRIOR MONTH AND PRIOR YEAR	6
YEAR TO DATE GAMING TOTALS	7
WILL ROGERS DOWNS REVENUE	8
REMINGTON PARK REVENUE	9
PRIOR TWELVE MONTH GRAPH	10



TO THE MEMBERS OF THE OKLAHOMA HORSE RACING COMMISSION

We performed an audit in accordance with the OHRC Gaming Contract and Title 3A of the Oklahoma Statutes for Gaming. The information presented in this report is derived from gaming data obtained from the gaming vendors and licensees located at Will Rogers Downs and Remington Park for the month of July 2020.

Because our procedures do not constitute an audit conducted in accordance with generally accepted auditing standards, we do not express such an opinion on the information. This report relates only to this information and does not extend to any financial statements of the racetracks or racinos.

In planning and performing these procedures, we considered the internal control structure of the gaming departments; however, our procedures were substantially less in scope than the procedures we would have applied if we had been engaged to express an opinion on the internal controls. Accordingly, we do not express an opinion on their internal control structure.

Sincerely,

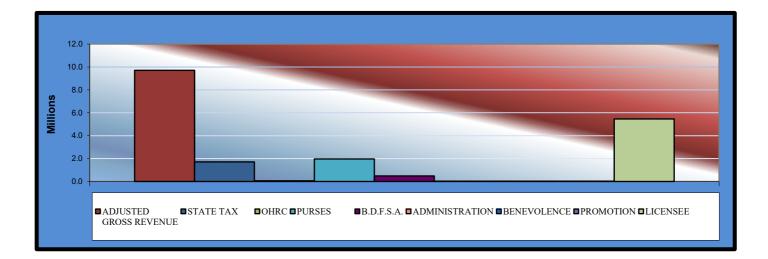
CINDY BYRD, CPA OKLAHOMA STATE AUDITOR & INSPECTOR

August 17, 2020



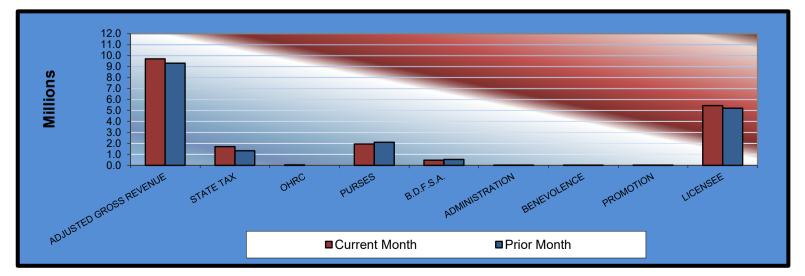
Gaming at Oklahoma Horse Racing Tracks Will Rogers Downs and Remington Park Total Gaming Revenue July 2020

Gaming Days This Month	<u>TOTAL</u> 62	WILL ROGERS <u>DOWNS</u> 31	REMINGTON PARK 31
Adjusted Gross Revenue	<u>\$9,710,362.13</u>	<u>\$1,347,840.12</u>	<u>\$8,362,522.01</u>
State Tax			
General Revenue Fund	205,366.41	16,174.09	189,192.32
Education Reform	1,506,020.23	118,609.93	1,387,410.30
Oklahoma Horse Racing Commission	48,551.82	6,739.20	41,812.62
Purse Fund			
Purses			
Thoroughbred	1,038,432.44	145,111.75	893,320.69
Quarterhorse	819,897.23	132,852.38	687,044.85
Paint & Appaloosa	98,679.38	14,761.36	83,918.02
Breeding Development Fund			
Special Account			
Thoroughbred	179,935.48	17,513.51	162,421.97
Quarterhorse	276,634.00	13,510.46	263,123.54
Paint & Appaloosa	23,157.42	1,501.16	21,656.26
Administration			
Thoroughbred	12,496.08	1,667.95	10,828.13
Quarterhorse	11,246.50	1,501.18	9,745.32
Paint & Appaloosa	1,249.62	166.81	1,082.81
Benevolence			
Thoroughbred	6,248.04	833.97	5,414.07
Quarterhorse	5,623.20	750.55	4,872.65
Paint & Appaloosa	624.80	83.40	541.40
Promotions		4 007 05	
Thoroughbred	12,496.08	1,667.95	10,828.13
Quarterhorse	11,246.50	1,501.18	9,745.32
Paint & Appaloosa	1,249.62	166.81	1,082.81
Licensee	\$5,451,207.28	\$872,726.48	\$4,578,480.80



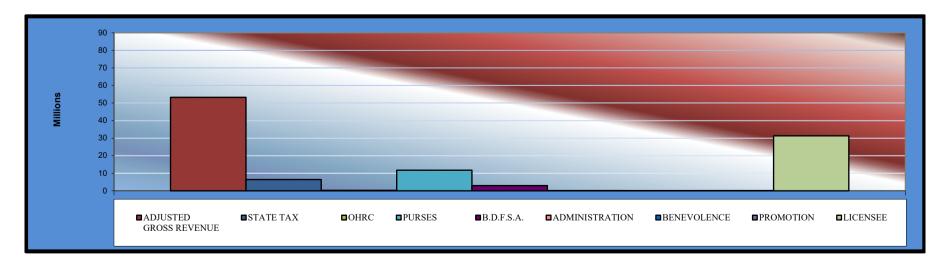
Gaming at Oklahoma Horse Racing Tracks Will Rogers Downs and Remington Park Comparison of Prior Month and Prior Year July 2020

Gaming Days	TOTAL 62	PRIOR MONTH 60	% <u>CHANGE</u> 3.33%	July <u>2019</u> 62	% <u>CHANGE</u> 0.00%
Adjusted Gross Revenue	\$9,710,362.13	\$9,311,091.92	4.29%	\$11,251,907.16	-13.70%
State Tax					
General Revenue Fund	205,366.41	160,224.89	28.17%	310,778.15	-33.92%
Education Reform	1,506,020.23	1,174,982.54	28.17%	2,279,039.73	-33.92%
Oklahoma Horse Racing					
Commission	48,551.82	46,555.44	4.29%	56,259.53	-13.70%
Purse Fund					
Purses					
Thoroughbred	1,038,432.44	1,118,580.81	-7.17%	1,068,662.03	-2.83%
Quarterhorse	819,897.23	882,873.61	-7.13%	869,707.67	-5.73%
Paint & Appaloosa	98,679.38	106,778.31	-7.58%	104,056.22	-5.17%
Breeding Development Fund					
Special Account					
Thoroughbred	179,935.48	208,082.47	-13.53%	206,213.27	-12.74%
Quarterhorse	276,634.00	311,123.34	-11.09%	277,680.10	-0.38%
Paint & Appaloosa	23,157.42	25,888.03	-10.55%	23,431.30	-1.17%
Administration					
Thoroughbred	12,496.08	13,606.80	-8.16%	13,075.64	-4.43%
Quarterhorse	11,246.50	12,246.12	-8.16%	11,768.08	-4.43%
Paint & Appaloosa	1,249.62	1,360.68	-8.16%	1,307.57	-4.43%
Benevolence					
Thoroughbred	6,248.04	6,803.40	-8.16%	6,537.83	-4.43%
Quarterhorse	5,623.20	6,123.06	-8.16%	5,884.03	-4.43%
Paint & Appaloosa	624.80	680.33	-8.16%	653.78	-4.43%
Promotions					
Thoroughbred	12,496.08	13,606.80	-8.16%	13,075.64	-4.43%
Quarterhorse	11,246.50	12,246.12	-8.16%	11,768.08	-4.43%
Paint & Appaloosa	1,249.62	1,360.68	-8.16%	1,307.57	-4.43%
Licensee	\$5,451,207.28	\$5,207,968.49	4.67%	\$5,990,700.94	-9.01%



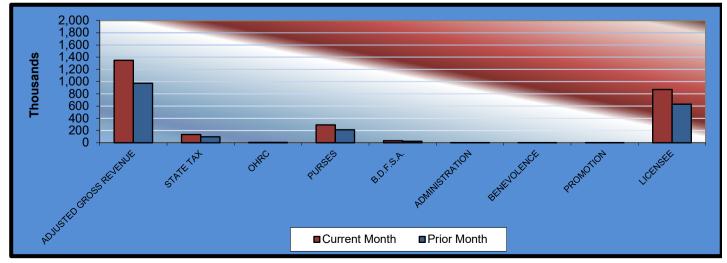
Gaming at Oklahoma Horse Racing Tracks Will Rogers Downs and Remington Park Year to Date Gaming Totals Comparison July 2020

Gaming Days This Year	WILL ROGERS DOWNS 137	REMINGTON PARK 151	2020 <u>TOTAL</u> 288	2019 <u>TOTAL</u> 424	% <u>CHANGE</u> -32.08%
Adjusted Gross Revenue	<u>\$6,804,496.83</u>	<u>\$46,444,486.64</u>	<u>\$53,248,983.47</u>	<u>\$82,383,707.87</u>	-35.36%
State Tax					
General Revenue Fund	81,653.97	694,667.68	776,321.65	1,541,176.19	-49.63%
Education Reform	598,795.73	5,094,229.63	5,693,025.36	11,301,958.40	-49.63%
Oklahoma Horse Racing Commission	34,022.49	232,222.42	266,244.91	411,918.52	-35.36%
Purse Fund					
Purses					
Thoroughbred	732,589.06	5,468,798.21	6,201,387.27	8,797,474.17	-29.51%
Quarterhorse	670,697.98	4,281,292.09	4,951,990.07	7,211,079.51	-31.33%
Paint & Appaloosa	74,521.99	522,931.69	597,453.68	867,480.61	-31.13%
Breeding Development Fund					
Special Account					
Thoroughbred	88,415.93	1,110,019.37	1,198,435.30	1,906,451.67	-37.14%
Quarterhorse	68,206.62	1,639,643.76	1,707,850.38	2,422,454.02	-29.50%
Paint & Appaloosa	7,578.51	134,950.09	142,528.60	202,911.90	-29.76%
Administration					
Thoroughbred	8,420.56	67,475.06	75,895.62	109,783.88	-30.87%
Quarterhorse	7,578.53	60,727.56	68,306.09	98,805.47	-30.87%
Paint & Appaloosa	842.07	6,747.50	7,589.57	10,978.40	-30.87%
Benevolence					
Thoroughbred	4,210.28	33,737.54	37,947.82	54,891.89	-30.87%
Quarterhorse	3,789.23	30,363.76	34,152.99	49,402.73	-30.87%
Paint & Appaloosa	421.03	3,373.73	3,794.76	5,489.20	-30.87%
Promotions					
Thoroughbred	8,420.56	67,475.06	75,895.62	109,783.88	-30.87%
Quarterhorse	7,578.53	60,727.56	68,306.09	98,805.47	-30.87%
Paint & Appaloosa	842.07	6,747.50	7,589.57	10,978.40	-30.87%
Licensee	\$4,405,911.69	\$26,928,356.43	31,334,268.12	\$47,171,883.56	-33.57%



Gaming at Oklahoma Horse Racing Tracks Will Rogers Downs and Remington Park Will Rogers Downs Revenue July 2020

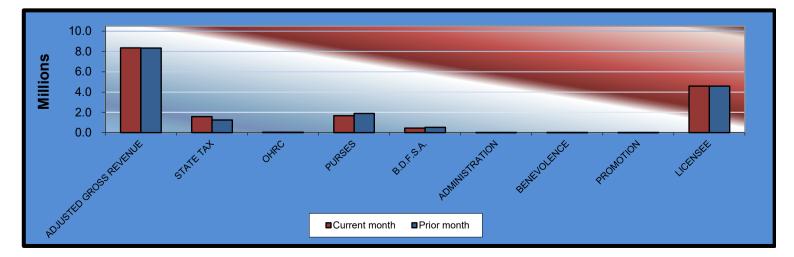
Will Rogers Downs	CURRENT <u>MONTH</u>	PRIOR <u>MONTH</u>	% <u>CHANGE</u>	July <u>2019</u>	% <u>CHANGE</u>
Gaming Days	31	30	3.33%	31	0.00%
Adjusted Gross Revenue	\$1,347,840.12	\$973,785.96	38.41%	\$1,662,332.32	-18.92%
State Tax					
General Revenue Fund	16,174.09	11,685.43	38.41%	19,947.99	-18.92%
Education Reform	118,609.93	85,693.17	38.41%	146,285.24	-18.92%
Oklahoma Horse Racing					
Commission	6,739.20	4,868.92	38.41%	8,311.66	-18.92%
Purse Fund					
Purses					
Thoroughbred	145,111.75	104,840.24	38.41%	215,126.59	-32.55%
Quarterhorse	132,852.38	95,983.04	38.41%	196,952.09	-32.55%
Paint & Appaloosa	14,761.36	10,664.78	38.41%	21,883.56	-32.55%
Breeding Development Fund	,	,		,	
Special Account					
Thoroughbred	17,513.51	12,653.13	38.41%	25,963.55	-32.55%
Quarterhorse	13,510.46	9,760.99	38.41%	20,029.03	-32.55%
Paint & Appaloosa	1,501.16	1,084.55	38.41%	2,225.45	-32.55%
Administration					
Thoroughbred	1,667.95	1,205.06	38.41%	2,472.72	-32.55%
Quarterhorse	1,501.18	1,084.55	38.42%	2,225.45	-32.54%
Paint & Appaloosa	166.81	120.51	38.42%	247.27	-32.54%
<u>Benevolence</u>					
Thoroughbred	833.97	602.53	38.41%	1,236.36	-32.55%
Quarterhorse	750.55	542.28	38.41%	1,112.72	-32.55%
Paint & Appaloosa	83.40	60.25	38.42%	123.64	-32.55%
Promotions					
Thoroughbred	1,667.95	1,205.06	38.41%	2,472.72	-32.55%
Quarterhorse	1,501.18	1,084.55	38.42%	2,225.45	-32.54%
Paint & Appaloosa	166.81	120.51	38.42%	247.27	-32.54%
Licensee	\$872,726.48	\$630,526.41	38.41%	\$993,243.56	-12.13%



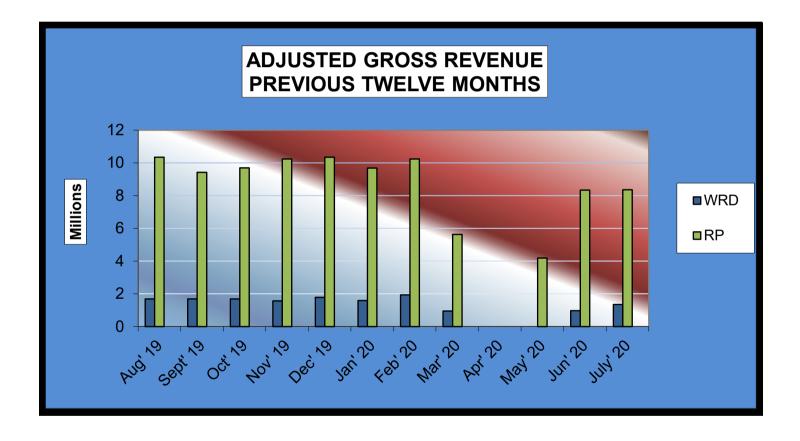
Page 8

Gaming at Oklahoma Horse Racing Tracks Will Rogers Downs and Remington Park Remington Park Revenue July 2020

<u>Remington Park</u> Gaming Days	CURRENT MONTH 31	PRIOR MONTH 30	% <u>CHANGE</u> 3.33%	July <u>2019</u> 31	% <u>CHANGE</u> 0.00%
Suming Days	01	00	0.0070	01	0.0070
Adjusted Gross Revenue	\$ 8,362,522.01 \$	8,337,305.96	0.30%	\$9,589,574.84	-12.80%
State Tax					
General Revenue Fund	189,192.32	148,539.46	27.37%	290,830.16	-34.95%
Education Reform	1,387,410.30	1,089,289.37	27.37%	2,132,754.49	-34.95%
Oklahoma Horse Racing					
Commission	41,812.62	41,686.52	0.30%	47,947.87	-12.80%
Purse Fund					
Purses					
Thoroughbred	893,320.69	1,013,740.57	-11.88%	853,535.44	4.66%
Quarterhorse	687,044.85	786,890.57	-12.69%	672,755.58	2.12%
Paint & Appaloosa	83,918.02	96,113.53	-12.69%	82,172.66	2.12%
Breeding Development Fund	,	,		-,	
Special Account					
Thoroughbred	162,421.97	195,429.34	-16.89%	180,249.72	-9.89%
Quarterhorse	263,123.54	301,362.35	-12.69%	257,651.07	2.12%
Paint & Appaloosa	21,656.26	24,803.48	-12.69%	21,205.85	2.12%
Administration					
Thoroughbred	10,828.13	12,401.74	-12.69%	10,602.92	2.12%
Quarterhorse	9,745.32	11,161.57	-12.69%	9,542.63	2.12%
Paint & Appaloosa	1,082.81	1,240.17	-12.69%	1,060.30	2.12%
<u>Benevolence</u>					
Thoroughbred	5,414.07	6,200.87	-12.69%	5,301.47	2.12%
Quarterhorse	4,872.65	5,580.78	-12.69%	4,771.31	2.12%
Paint & Appaloosa	541.40	620.08	-12.69%	530.14	2.12%
Promotions					
Thoroughbred	10,828.13	12,401.74	-12.69%	10,602.92	2.12%
Quarterhorse	9,745.32	11,161.57	-12.69%	9,542.63	2.12%
Paint & Appaloosa	1,082.81	1,240.17	-12.69%	1,060.30	2.12%
Licensee	\$4,578,480.80	\$4,577,442.08	0.02%	\$4,997,457.38	-8.38%



Gaming at Oklahoma Horse Racing Tracks Will Rogers Downs and Remington Park Prior Twelve Month Graph July 2020







Cindy Byrd, CPA | State Auditor & Inspector 2300 N. Lincoln Blvd., Room 123, Oklahoma City, OK 73105 | 405.521.3495 | www.sai.ok.gov